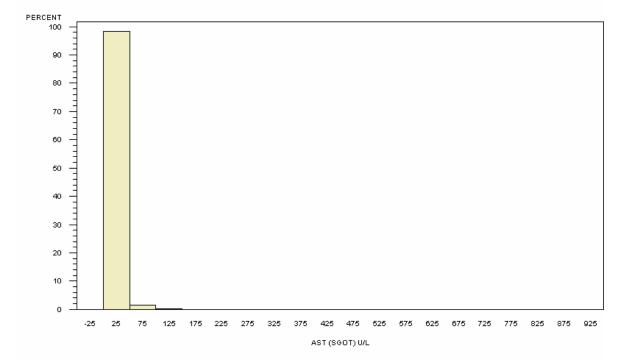


AST (SGOT) IN FEMALE SUBJECTS AGED >59 YEARS

PARTICIPANTS=5821, MEAN=23.52, STANDARD DEVIATION=16.76

151 PERCENTILE=12.00, MEDIAN=21.00, 997 PERCENTILE=59.00

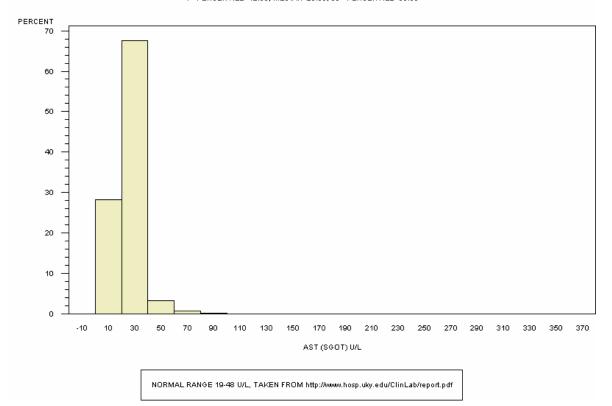


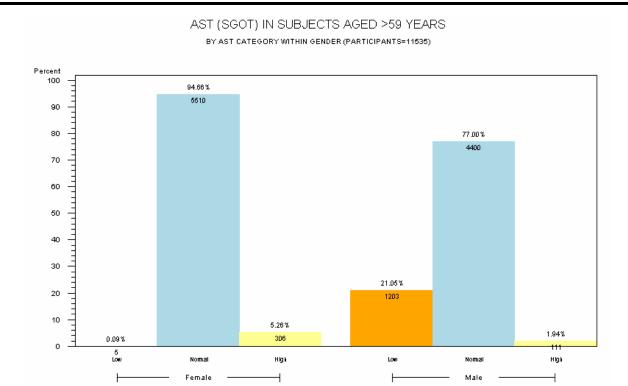
NORMAL RANGE 9-36 U/L, TAKEN FROM http://www.hosp.uky.edu/ClinLab/report.pdf

AST (SGOT) IN MALE SUBJECTS AGED >59 YEARS

PARTICIPANTS=5714, MEAN=24.29, STANDARD DEVIATION=10.11

151 PERCENTILE=12.00, MEDIAN=23.00, 99 PERCENTILE=58.00





- 1. FOR FEMALE IN THES AGE GROUP, NORMAL RANGE IS 9-36 U/L
- 2. FOR MALE IN THIS AGE GROUP, NORMAL RANGE IS 19-48 U/L
- 3. RANGES TAKEN FROM http://www.hosp.uky.edu/ClinLab/report.pdf
- 4. RESULTS BASED ON LAB VALUES, NOT DIAGNOSIS

Reader's Guide to Understanding This Information:

More men than women had AST levels outside the expected normal range. Almost $^{1}/_{5}$ of men had lower than expected levels of AST.