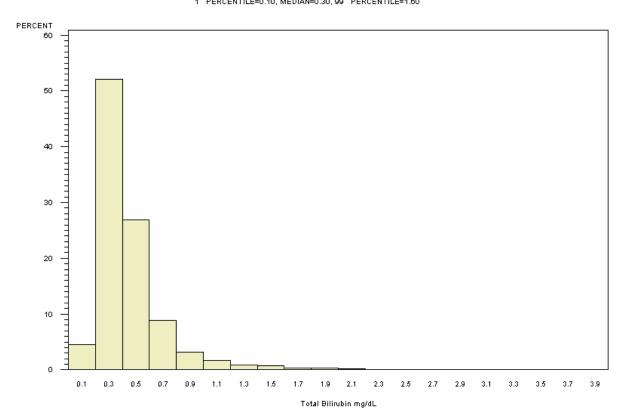
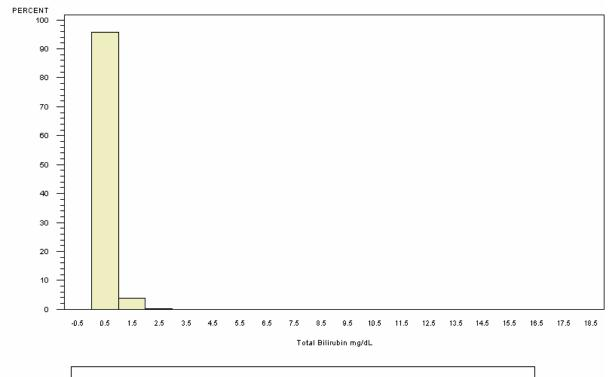


PARTICIPANTS=12043, MEAN=0.40, STANDARD DEVIATION=0.28 1⁵¹ PERCENTILE=0.10, MEDIAN=0.30, 99th PERCENTILE=1.60



TOTAL BILIRUBIN IN ALL ADULTS (>=20 YEARS OLD)

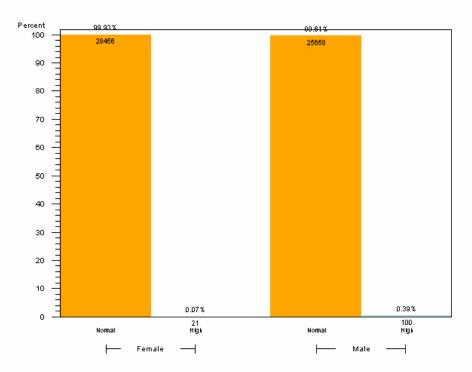
PARTICIPANTS=54235, MEAN=0.44, STANDARD DEVIATION=0.28 1^{\$1} PERCENTILE=0.10, MEDIAN=0.40, 99th PERCENTILE=1.40



NORMAL RANGE 0.0-2.0 mg/dL, TAKEN FROM TIETZ Textbook of Clilical Chemistry and Molecular Diagnostics, 4th Edition

TOTAL BILIRUBIN IN ALL ADULTS (>=20 YEARS OLD)

BY BILIRUBIN CATEGORY WITHIN GENDER (PARTICIPANTS=54235)



- 1. NORMAL 0.0-2.0, HIGH >2.0 (UNIT: mg/dL)
- 2. RANGES TAKEN FROM TIETZ Textbook of Clilical Chemistry and Molecular Diagnostics, 4th Edition
- 3. RESULTS BASED ON LAB VALUES, NOT DIAGNOSIS

Reader's Guide to Understanding This Information:

Approximately 99% of all participants had total bilirubin levels within the expected range.