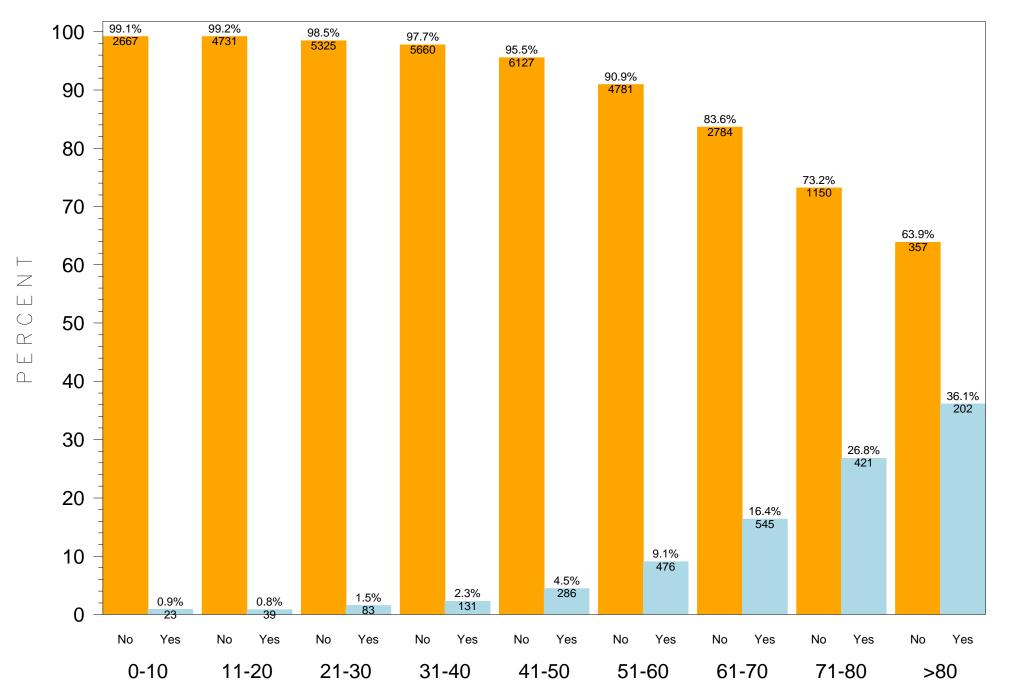
SELF-REPORTED DIAGNOSIS OF HEART DISEASE STRATIFIED BY GENDER AND AGE GROUP

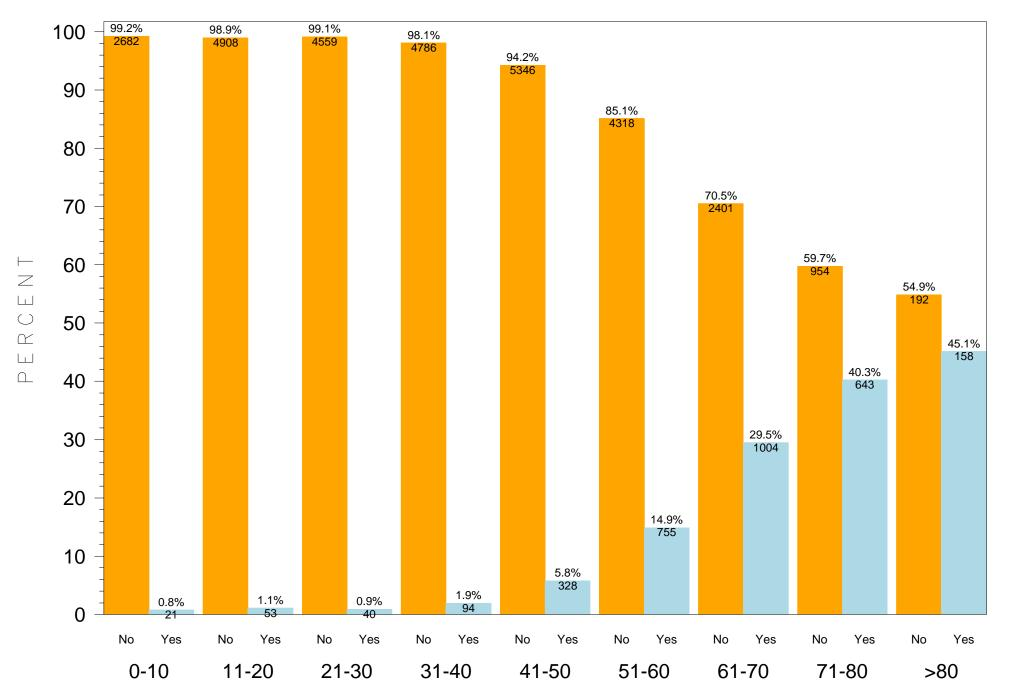
AGE GROUP (years)	GENDER	SELF-REPORTED	POPULATION	# REPORTED	PERCENT
(years) 0-10	Female	No	2690	2667	99.145%
0-10	Female	Yes	2690	2007	
0-10	Male				0.855%
0-10	Male	No	2703 2703	2682 21	99.223%
11-20	Female	Yes	4770	4731	0.777% 99.182%
11-20	Female	Yes	4770	4/31	0.818%
				4908	
11-20	Male	No	4961		98.932%
11-20	Male	Yes	4961	53	1.068%
21-30	Female	No	5408	5325	98.465%
21-30	Female	Yes	5408	83	1.535%
21-30	Male	No	4599	4559	99.130%
21-30	Male	Yes	4599	40	0.870%
31-40	Female	No	5791	5660	97.738%
31-40	Female	Yes	5791	131	2.262%
31-40	Male	No	4880	4786	98.074%
31-40	Male	Yes	4880	94	1.926%
41-50	Female	No	6413	6127	95.540%
41-50	Female	Yes	6413	286	4.460%
41-50	Male	No	5674	5346	94.219%
41-50	Male	Yes	5674	328	5.781%
51-60	Female	No	5257	4781	90.945%
51-60	Female	Yes	5257	476	9.055%
51-60	Male	No	5073	4318	85.117%
51-60	Male	Yes	5073	755	14.883%
61-70	Female	No	3329	2784	83.629%
61-70	Female	Yes	3329	545	16.371%
61-70	Male	No	3405	2401	70.514%
61-70	Male	Yes	3405	1004	29.486%
71-80	Female	No	1571	1150	73.202%
71-80	Female	Yes	1571	421	26.798%
71-80	Male	No	1597	954	59.737%
71-80	Male	Yes	1597	643	40.263%
>80	Female	No	559	357	63.864%
>80	Female	Yes	559	202	36.136%
>80	Male	No	350	192	54.857%
>80	Male	Yes	350	158	45.143%

SELF-REPORTED DIAGNOSIS OF HEART DISEASE IN FEMALES STRATIFIED BY AGE GROUP



©2007 West Virginia University School of Medicine

SELF-REPORTED DIAGNOSIS OF HEART DISEASE IN MALES STRATIFIED BY AGE GROUP



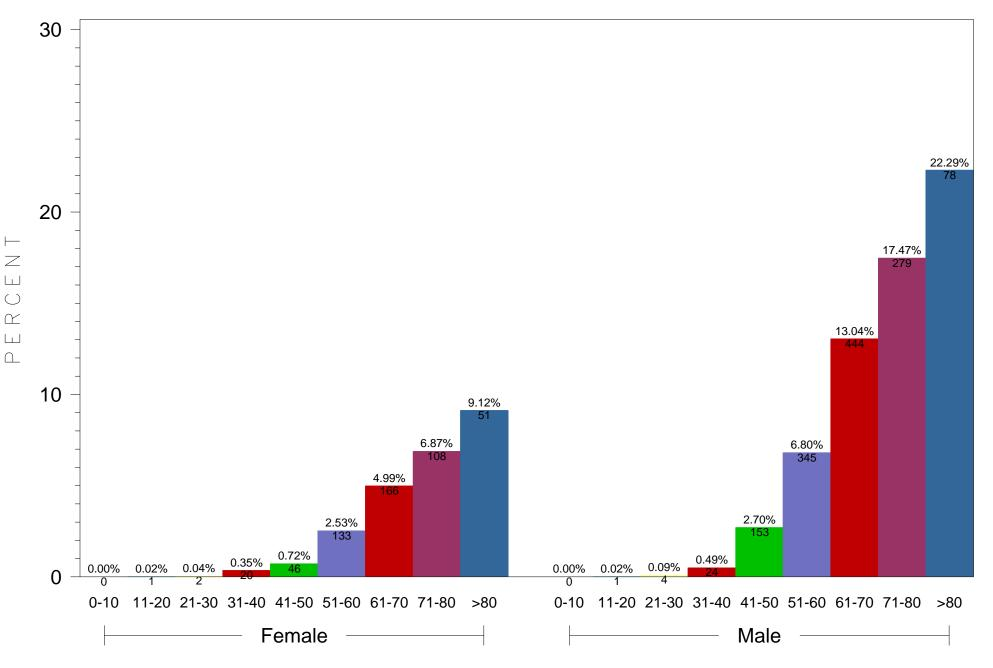
©2007 West Virginia University School of Medicine

SELF-REPORTED HEART DISEASE ---- MYOCARDIAL INFARCTION

FOR ALL SUBJECTS					
STRATIFIED BY AGE GROUP AND GENDER					

AGE GROUP (Years)	GENDER	POPULATION	# REPORTED	PERCENT
0-10	Female	2690	0	0.000%
0-10	Male	2703	0	0.000%
11-20	Female	4770	1	0.021%
11-20	Male	4961	1	0.020%
21-30	Female	5408	2	0.037%
21-30	Male	4599	4	0.087%
31-40	Female	5791	20	0.345%
31-40	Male	4880	24	0.492%
41-50	Female	6413	46	0.717%
41-50	Male	5674	153	2.697%
51-60	Female	5257	133	2.530%
51-60	Male	5073	345	6.801%
61-70	Female	3329	166	4.986%
61-70	Male	3405	444	13.040%
71-80	Female	1571	108	6.875%
71-80	Male	1597	279	17.470%
>80	Female	559	51	9.123%
>80	Male	350	78	22.286%

SELF-REPORTED HEART DISEASE --- MYOCARDIAL INFARCTION

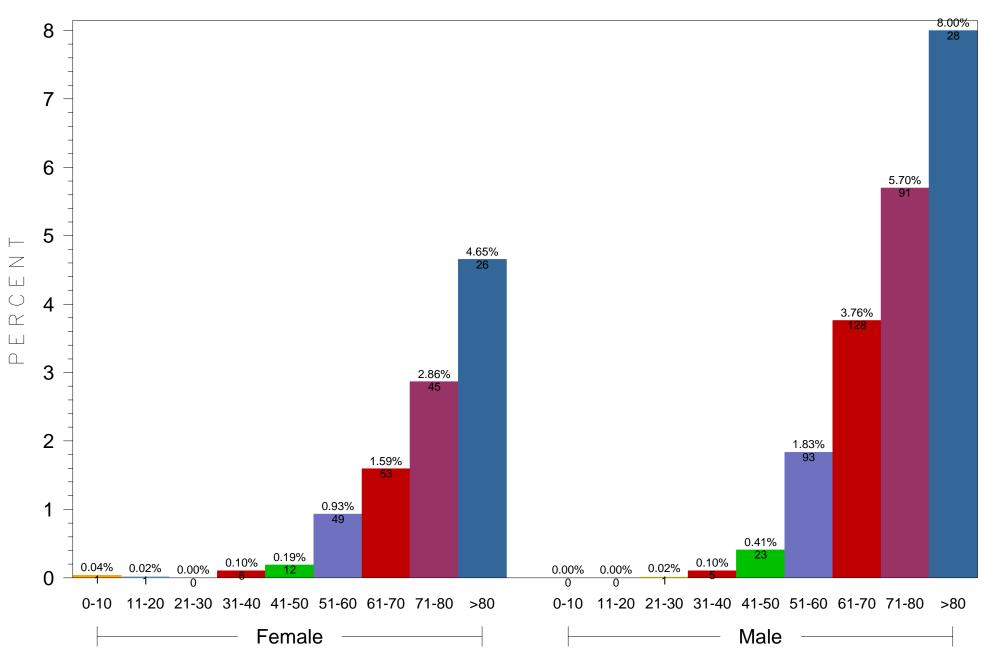


^{©2007} West Virginia University School of Medicine

SELF-REPORTED HEART DISEASE --- ARTERIOSCLEROSIS FOR ALL SUBJECTS STRATIFIED BY AGE GROUP AND GENDER

AGE GROUP (Years)	GENDER	POPULATION	# REPORTED	PERCENT
0-10	Female	2690	1	0.037%
0-10	Male	2703	0	0.000%
11-20	Female	4770	1	0.021%
11-20	Male	4961	0	0.000%
21-30	Female	5408	0	0.000%
21-30	Male	4599	1	0.022%
31-40	Female	5791	6	0.104%
31-40	Male	4880	5	0.102%
41-50	Female	6413	12	0.187%
41-50	Male	5674	23	0.405%
51-60	Female	5257	49	0.932%
51-60	Male	5073	93	1.833%
61-70	Female	3329	53	1.592%
61-70	Male	3405	128	3.759%
71-80	Female	1571	45	2.864%
71-80	Male	1597	91	5.698%
>80	Female	559	26	4.651%
>80	Male	350	28	8.000%

SELF-REPORTED HEART DISEASE --- ARTERIOSCLEROSIS

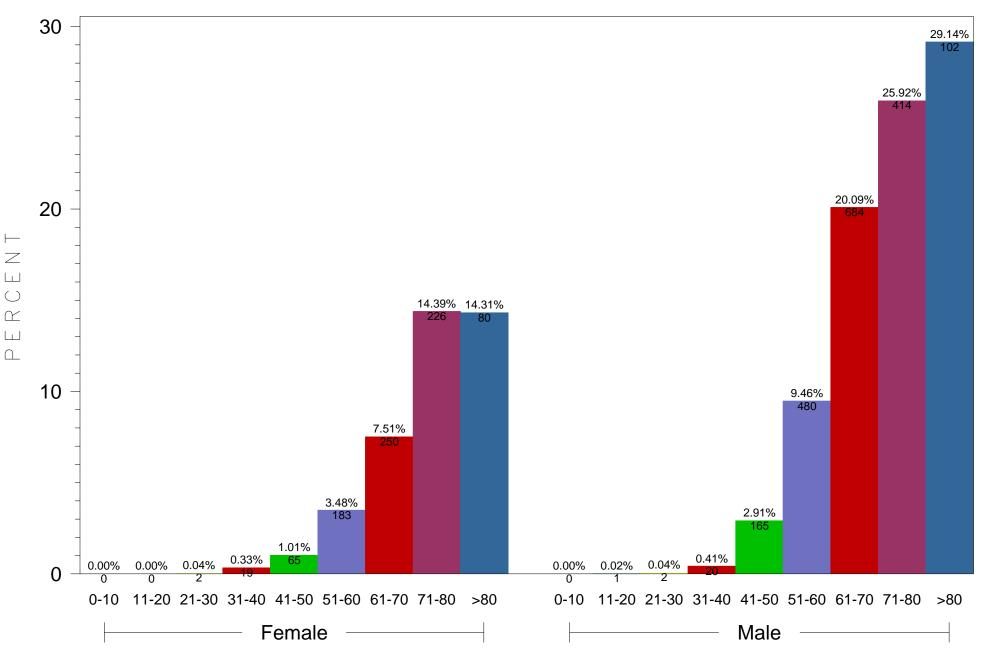


^{©2007} West Virginia University School of Medicine

SELF-REPORTED HEART DISEASE --- CORONARY ARTERY DISEASE FOR ALL SUBJECTS STRATIFIED BY AGE GROUP AND GENDER

AGE GROUP (Years)	GENDER	POPULATION	# REPORTED	PERCENT
0-10	Female	2690	0	0.000%
0-10	Male	2703	0	0.000%
11-20	Female	4770	0	0.000%
11-20	Male	4961	1	0.020%
21-30	Female	5408	2	0.037%
21-30	Male	4599	2	0.043%
31-40	Female	5791	19	0.328%
31-40	Male	4880	20	0.410%
41-50	Female	6413	65	1.014%
41-50	Male	5674	165	2.908%
51-60	Female	5257	183	3.481%
51-60	Male	5073	480	9.462%
61-70	Female	3329	250	7.510%
61-70	Male	3405	684	20.088%
71-80	Female	1571	226	14.386%
71-80	Male	1597	414	25.924%
>80	Female	559	80	14.311%
>80	Male	350	102	29.143%

SELF-REPORTED HEART DISEASE --- CORONARY ARTERY DISEASE

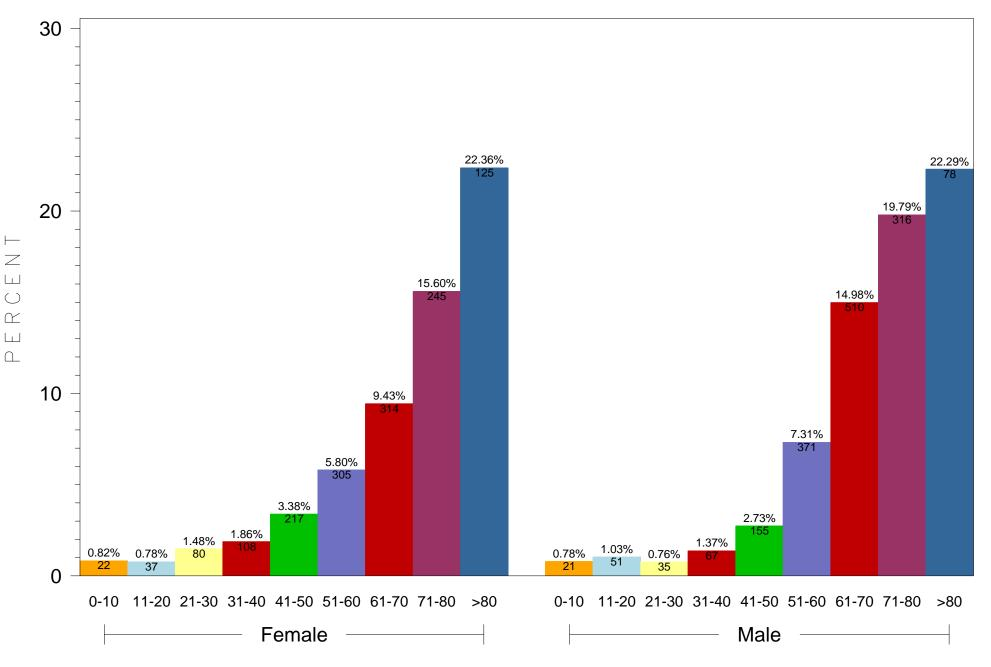


^{©2007} West Virginia University School of Medicine

SELF-REPORTED HEART DISEASE --- OTHER HEART DISEASE FOR ALL SUBJECTS STRATIFIED BY AGE GROUP AND GENDER

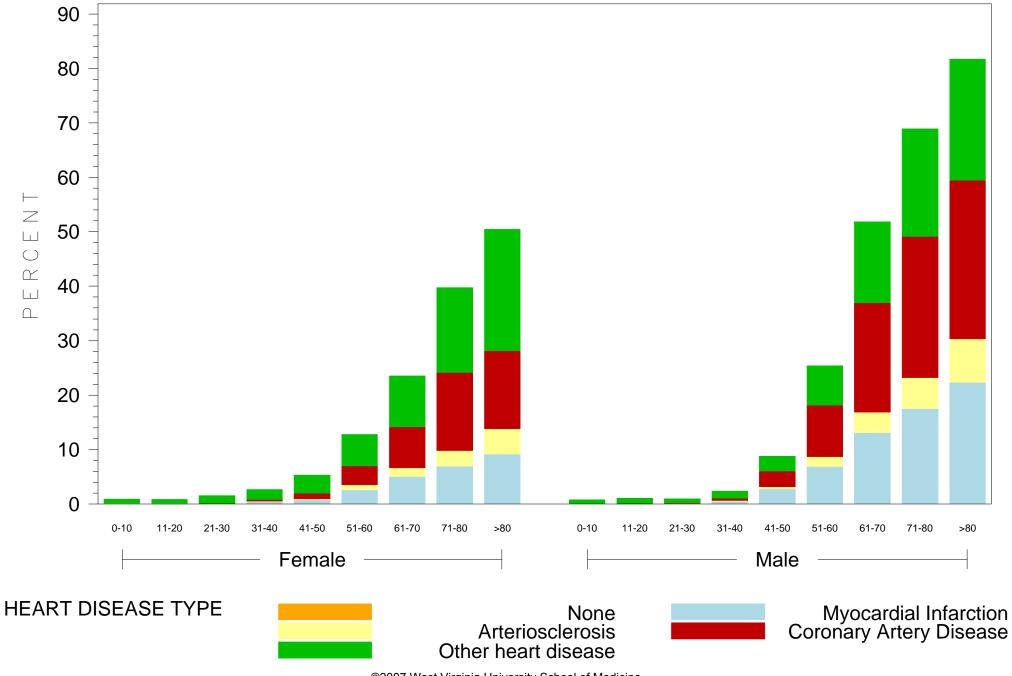
AGE GROUP (Years)	GENDER	POPULATION	# REPORTED	PERCENT
0-10	Female	2690	22	0.818%
0-10	Male	2703	21	0.777%
11-20	Female	4770	37	0.776%
11-20	Male	4961	51	1.028%
21-30	Female	5408	80	1.479%
21-30	Male	4599	35	0.761%
31-40	Female	5791	108	1.865%
31-40	Male	4880	67	1.373%
41-50	Female	6413	217	3.384%
41-50	Male	5674	155	2.732%
51-60	Female	5257	305	5.802%
51-60	Male	5073	371	7.313%
61-70	Female	3329	314	9.432%
61-70	Male	3405	510	14.978%
71-80	Female	1571	245	15.595%
71-80	Male	1597	316	19.787%
>80	Female	559	125	22.361%
>80	Male	350	78	22.286%

SELF-REPORTED HEART DISEASE --- OTHER HEART DISEASE



^{©2007} West Virginia University School of Medicine

TYPES OF SELF-REPORTED HEART DISEASE STRATIFIED BY GENDER WITHIN AGE GROUP



©2007 West Virginia University School of Medicine