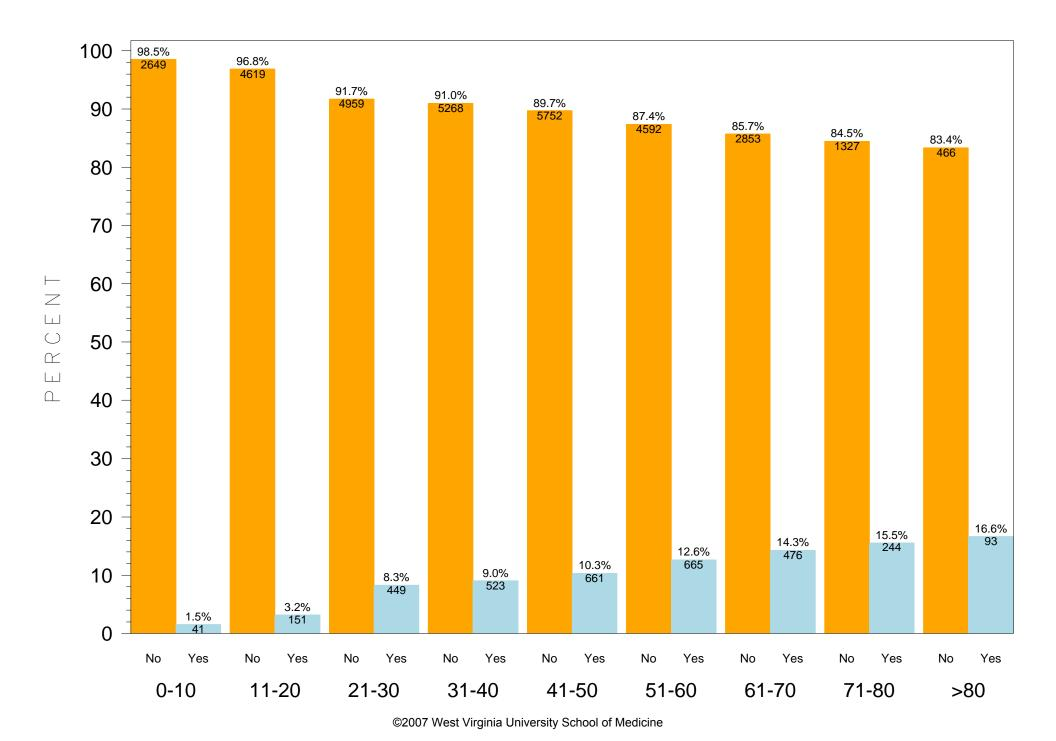
### SELF-REPORTED DIAGNOSIS OF KIDNEY DISEASE STRATIFIED BY GENDER AND AGE GROUP

AGE GROUP (years)	GENDER	SELF-REPORTED	POPULATION	# REPORTED	PERCENT
0-10	Female	No.	2690	2649	98.476%
0-10	Female	Yes	2690	41	1.524%
0-10	Male	No	2703	2685	99.334%
0-10	Male	Yes	2703	18	0.666%
11-20	Female	No	4770	4619	96.834%
11-20	Female	Yes	4770	151	3.166%
11-20	Male	No	4961	4905	98.871%
11-20	Male	Yes	4961	56	1.129%
21-30	Female	No	5408	4959	91.697%
21-30	Female	Yes	5408	449	8.303%
21-30	Male	No	4599	4451	96.782%
21-30	Male	Yes	4599	148	3.218%
31-40	Female	No	5791	5268	90.969%
31-40	Female	Yes	5791	523	9.031%
31-40	Male	No	4880	4551	93.258%
31-40	Male	Yes	4880	329	6.742%
41-50	Female	No	6413	5752	89.693%
41-50	Female	Yes	6413	661	10.307%
41-50	Male	No	5674	5177	91.241%
41-50	Male	Yes	5674	497	8.759%
51-60	Female	No	5257	4592	87.350%
51-60	Female	Yes	5257	665	12.650%
51-60	Male	No	5073	4436	87.443%
51-60	Male	Yes	5073	637	12.557%
61-70	Female	No	3329	2853	85.701%
61-70	Female	Yes	3329	476	14.299%
61-70	Male	No	3405	2878	84.523%
61-70	Male	Yes	3405	527	15.477%
71-80	Female	No	1571	1327	84.468%
71-80	Female	Yes	1571	244	15.532%
71-80	Male	No	1597	1335	83.594%
71-80	Male	Yes	1597	262	16.406%
>80	Female	No	559	466	83.363%
>80	Female	Yes	559	93	16.637%
>80	Male	No	350	284	81.143%
>80	Male	Yes	350	66	18.857%

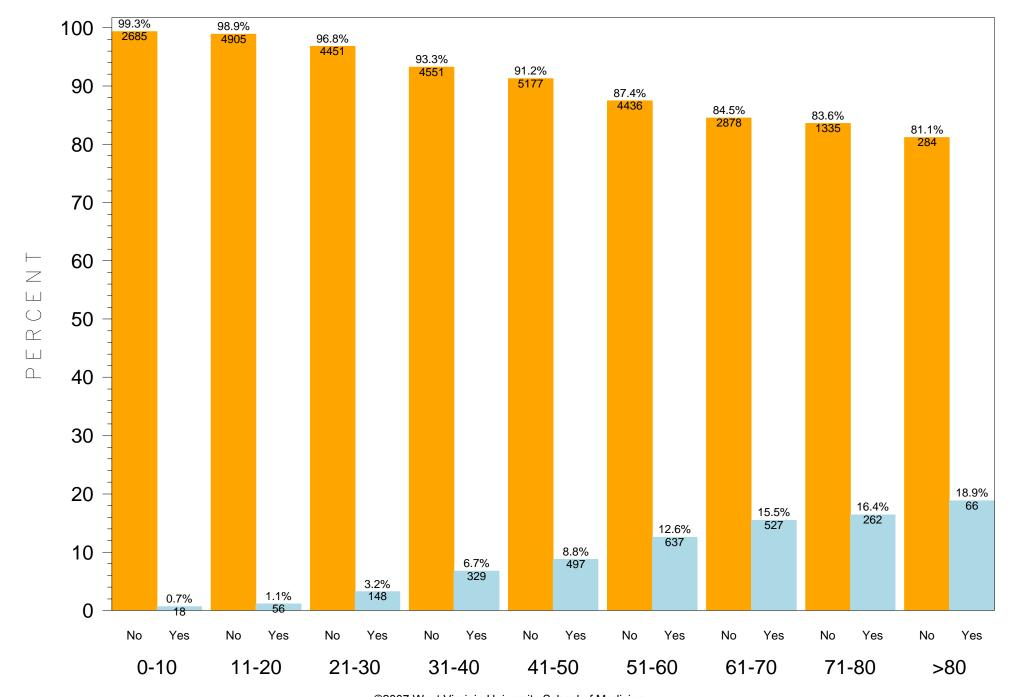
# SELF-REPORTED DIAGNOSIS OF KIDNEY DISEASE IN FEMALES

STRATIFIED BY AGE GROUP



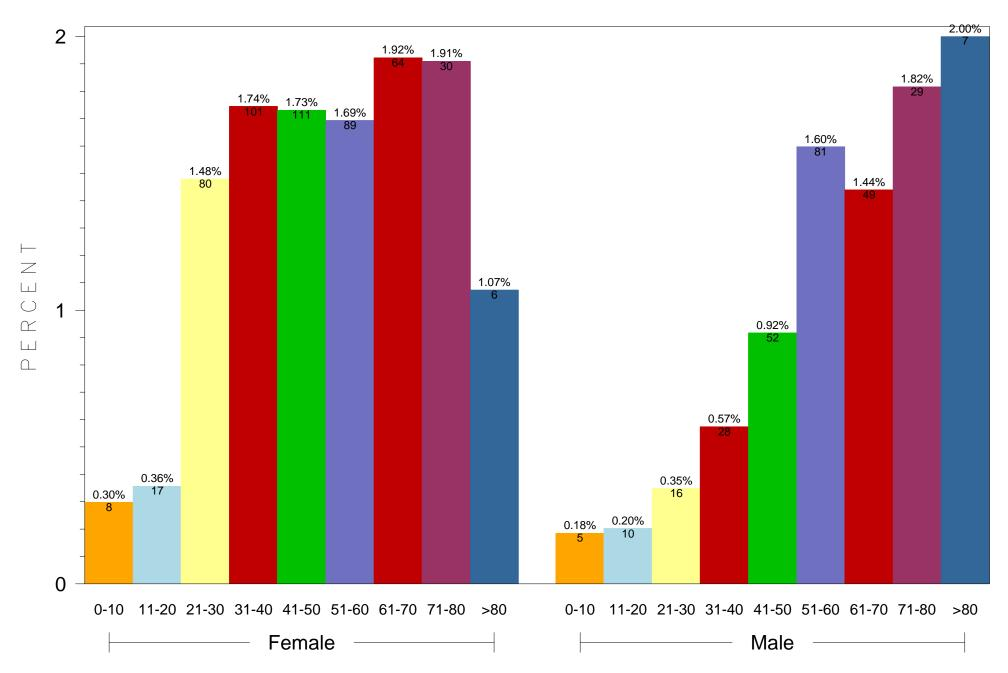
#### SELF-REPORTED DIAGNOSIS OF KIDNEY DISEASE IN MALES

STRATIFIED BY AGE GROUP



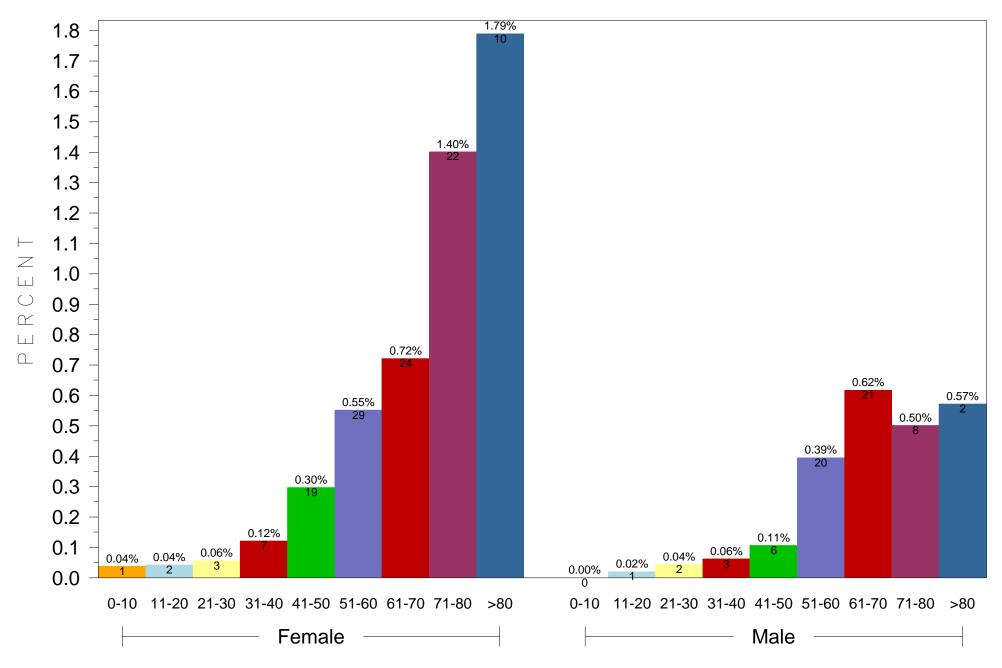
AGE GROUP (Years)	GENDER	POPULATION	# REPORTED	PERCENT
0-10	Female	2690	8	0.297%
0-10	Male	2703	5	0.185%
11-20	Female	4770	17	0.356%
11-20	Male	4961	10	0.202%
21-30	Female	5408	80	1.479%
21-30	Male	4599	16	0.348%
31-40	Female	5791	101	1.744%
31-40	Male	4880	28	0.574%
41-50	Female	6413	111	1.731%
41-50	Male	5674	52	0.916%
51-60	Female	5257	89	1.693%
51-60	Male	5073	81	1.597%
61-70	Female	3329	64	1.922%
61-70	Male	3405	49	1.439%
71-80	Female	1571	30	1.910%
71-80	Male	1597	29	1.816%
>80	Female	559	6	1.073%
>80	Male	350	7	2.000%

# SELF-REPORTED KIDNEY DISEASE --- PROTEIN IN URINE



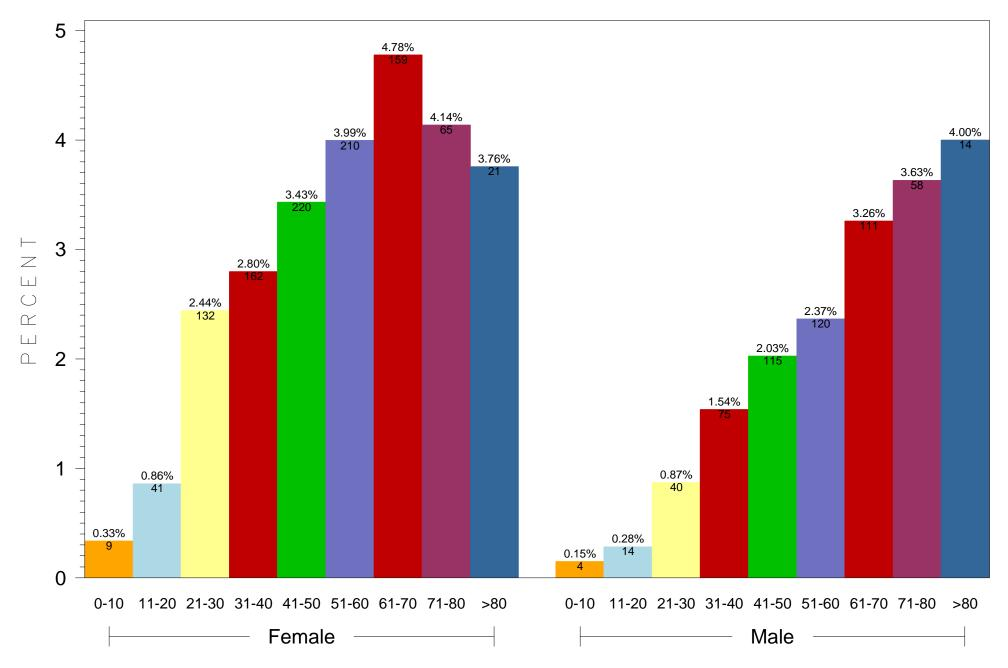
AGE GROUP (Years)	GENDER	POPULATION	# REPORTED	PERCENT
0-10	Female	2690	1	0.037%
0-10	Male	2703	0	0.000%
11-20	Female	4770	2	0.042%
11-20	Male	4961	1	0.020%
21-30	Female	5408	3	0.055%
21-30	Male	4599	2	0.043%
31-40	Female	5791	7	0.121%
31-40	Male	4880	3	0.061%
41-50	Female	6413	19	0.296%
41-50	Male	5674	6	0.106%
51-60	Female	5257	29	0.552%
51-60	Male	5073	20	0.394%
61-70	Female	3329	24	0.721%
61-70	Male	3405	21	0.617%
71-80	Female	1571	22	1.400%
71-80	Male	1597	8	0.501%
>80	Female	559	10	1.789%
>80	Male	350	2	0.571%

#### SELF-REPORTED KIDNEY DISEASE --- ALBUMIN IN URINE



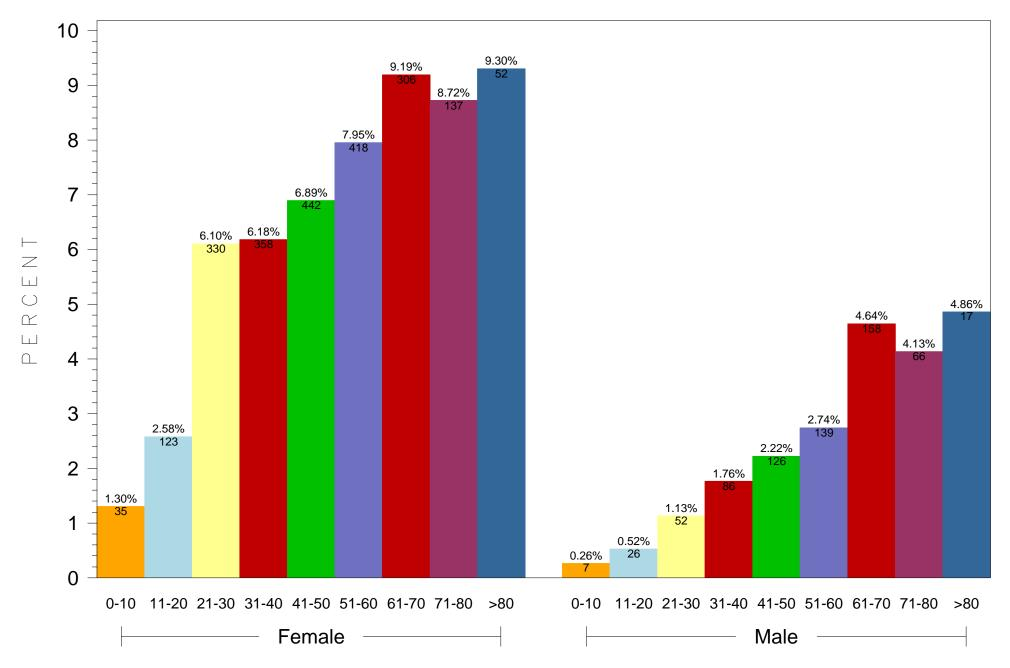
AGE GROUP (Years)	GENDER	POPULATION	# REPORTED	PERCENT
0-10	Female	2690	9	0.335%
0-10	Male	2703	4	0.148%
11-20	Female	4770	41	0.860%
11-20	Male	4961	14	0.282%
21-30	Female	5408	132	2.441%
21-30	Male	4599	40	0.870%
31-40	Female	5791	162	2.797%
31-40	Male	4880	75	1.537%
41-50	Female	6413	220	3.431%
41-50	Male	5674	115	2.027%
51-60	Female	5257	210	3.995%
51-60	Male	5073	120	2.365%
61-70	Female	3329	159	4.776%
61-70	Male	3405	111	3.260%
71-80	Female	1571	65	4.137%
71-80	Male	1597	58	3.632%
>80	Female	559	21	3.757%
>80	Male	350	14	4.000%

### SELF-REPORTED KIDNEY DISEASE --- BLOOD IN URINE



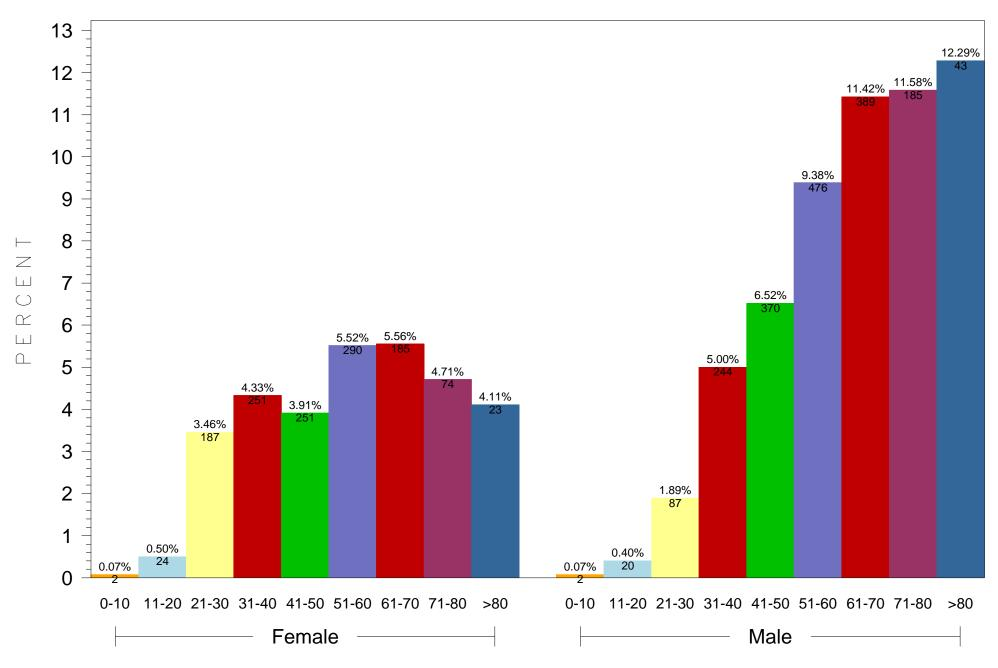
AGE GROUP (Years)	GENDER	POPULATION	# REPORTED	PERCENT
0-10	Female	2690	35	1.301%
0-10	Male	2703	7	0.259%
11-20	Female	4770	123	2.579%
11-20	Male	4961	26	0.524%
21-30	Female	5408	330	6.102%
21-30	Male	4599	52	1.131%
31-40	Female	5791	358	6.182%
31-40	Male	4880	86	1.762%
41-50	Female	6413	442	6.892%
41-50	Male	5674	126	2.221%
51-60	Female	5257	418	7.951%
51-60	Male	5073	139	2.740%
61-70	Female	3329	306	9.192%
61-70	Male	3405	158	4.640%
71-80	Female	1571	137	8.721%
71-80	Male	1597	66	4.133%
>80	Female	559	52	9.302%
>80	Male	350	17	4.857%

### SELF-REPORTED KIDNEY DISEASE --- KIDNEY INFECTION



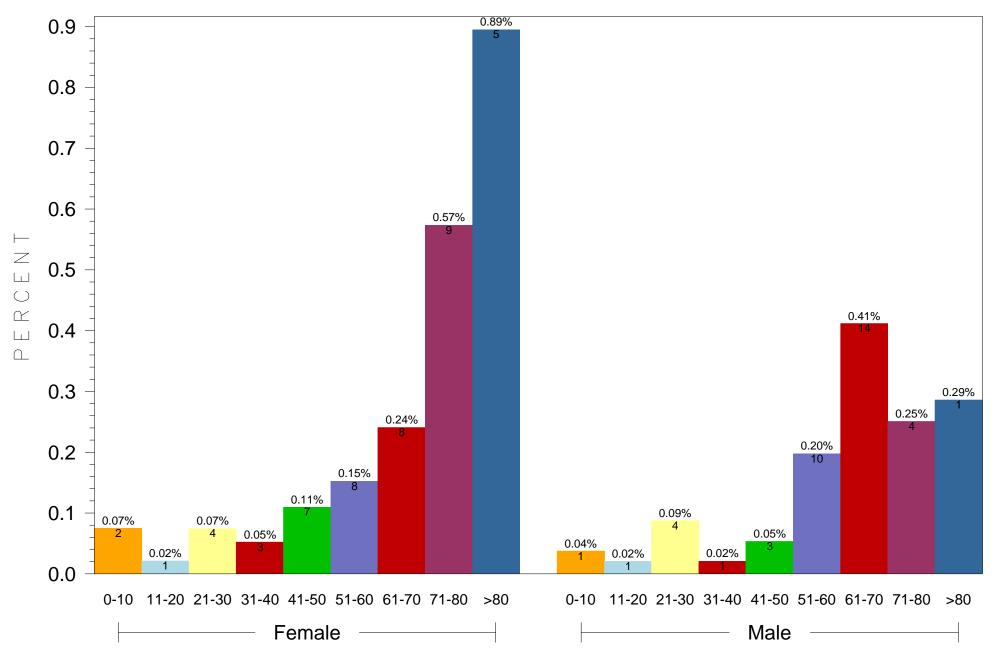
AGE GROUP (Years)	GENDER	POPULATION	# REPORTED	PERCENT
0-10	Female	2690	2	0.074%
0-10	Male	2703	2	0.074%
11-20	Female	4770	24	0.503%
11-20	Male	4961	20	0.403%
21-30	Female	5408	187	3.458%
21-30	Male	4599	87	1.892%
31-40	Female	5791	251	4.334%
31-40	Male	4880	244	5.000%
41-50	Female	6413	251	3.914%
41-50	Male	5674	370	6.521%
51-60	Female	5257	290	5.516%
51-60	Male	5073	476	9.383%
61-70	Female	3329	185	5.557%
61-70	Male	3405	389	11.424%
71-80	Female	1571	74	4.710%
71-80	Male	1597	185	11.584%
>80	Female	559	23	4.114%
>80	Male	350	43	12.286%

#### SELF-REPORTED KIDNEY DISEASE --- KIDNEY STONES



AGE GROUP (Years)	GENDER	POPULATION	# REPORTED	PERCENT
0-10	Female	2690	2	0.074%
0-10	Male	2703	1	0.037%
11-20	Female	4770	1	0.021%
11-20	Male	4961	1	0.020%
21-30	Female	5408	4	0.074%
21-30	Male	4599	4	0.087%
31-40	Female	5791	3	0.052%
31-40	Male	4880	1	0.020%
41-50	Female	6413	7	0.109%
41-50	Male	5674	3	0.053%
51-60	Female	5257	8	0.152%
51-60	Male	5073	10	0.197%
61-70	Female	3329	8	0.240%
61-70	Male	3405	14	0.411%
71-80	Female	1571	9	0.573%
71-80	Male	1597	4	0.250%
>80	Female	559	5	0.894%
>80	Male	350	1	0.286%

#### SELF-REPORTED KIDNEY DISEASE --- OTHER CONDITION OR PROCEDURE



## TYPES OF SELF-REPORTED KIDNEY DISEASE

STRATIFIED BY GENDER WITHIN AGE GROUP

